
CITY OF NORMAN

Fiscal Year 2021-2022 Capital Improvement Program Budget & FYE 2023-2026 Capital Improvements Plan



Capital Budget Calendar for Preparation of the FYE 2022 C.I.P.

- November 17, 2020
 - Update on funded projects & discussion of Council priorities
- February 16, 2021
 - Discussion on proposed new projects
- May 4, 2021
 - Review of final proposed plan for FYE 2022

All Funds Included in C.I.P. Budget

SPECIAL PURPOSE CAPITAL FUNDS

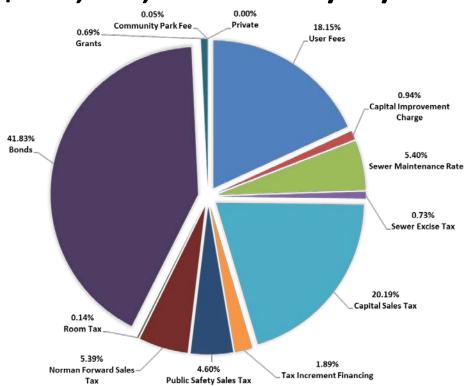
- Public Safety Sales Tax Fund
- CDBG Fund
- Special Grants Fund
- Room Tax Fund
- Public Transportation and Parking Fund
- Capital Fund (Pay-As-You-Go, or "PAYGO")
- Capital Fund (General Obligation Bonds)
- Norman Forward Sales Tax Fund
- Park Land & Development Fund
- University North Park Tax Increment Finance District Fund
- Arterial Road Recoupment Fund

Funds Included in C.I.P. Budget (Cont.)

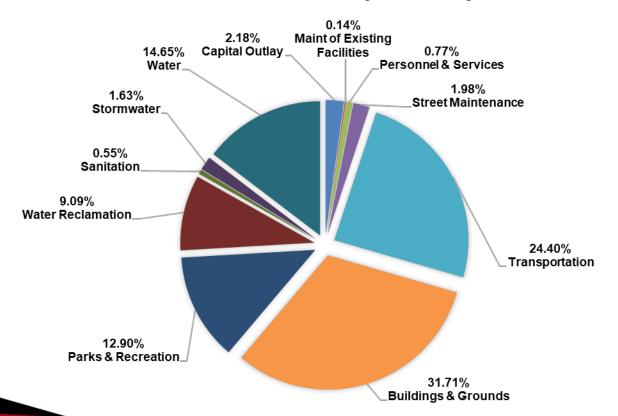
ENTERPRISE FUNDS

- Water Fund
- Water Reclamation Fund
- Sanitation Fund
- Sewer Maintenance Fund
- New Development Excise Tax Fund

Fiscal Year 2020-2021 Sources of <u>Revenue</u> All Funds \$237,037,332 as of 4/21/21



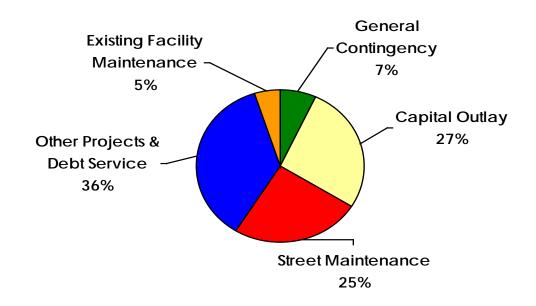
Fiscal Year 2020-2021 <u>Expenses</u> by Purpose All Funds \$237,037,332- 415 Capital Improvement Projects



What is the Capital Improvements Fund?

- The Capital Improvements Fund was established in 1976 to account for capital projects funded by capital sales tax receipts, general obligation bond issues or specific matching funds (i.e., private & reimbursements).
- Seventy percent (70%) of one percent (0.7%) of sales tax was set aside for capital improvements by voter referendum in September, 1976
- These projects support services that do not have other dedicated special revenues, such as enterprise funds.
- Those projects relating to enterprise funds, funded with fees and charges, or special revenue sources are accounted for in their respective enterprise funds.

Capital Sales Tax <u>Guidelines</u> to Allocate New Revenue



Status of Capital Fund As of 1/31/21

- Capital Fund PayGo
 - a. FYE21 estimated available for new projects is -\$1,151,623.
 - b. FYE22 projected available for new projects is -\$2,402,434.
 - c. FYE23 projected available for new projects is \$-134,119.
- Capital Fund Bonds
 - a. Bond reserves are unbalanced some positive and some negative, evaluating how to balance those currently unbalanced.
 - b. \$52,000,000 in proposed bond revenue in FYE 22; authorized in 2019 referendum.

FYE 2022 Proposed Capital Outlay

General Fund

- Computer Replacements: \$168,600
- Fleet Replacements: \$2,179,732
- \$1,341,456 in department requests, including a security appliance, various traffic signal/display replacements, police & fire equipment, fleet software, and speaker equipment for Blake Baldwin Park.

Public Safety Sales Tax Fund

- Fleet Replacements: \$245,380
- \$113,367 in department requests for police and fire equipment

Westwood Fund

\$131,830 in department requests, including a mower, golf cart replacements, and a beverage cart.

FYE 2022 Proposed Capital Outlay

Public Transportation

- Fleet Replacements: \$692,767
- \$38,350 in department requests, including a fork lift and computers

Enterprise Funds

- Computer Replacements: \$17,800
- Fleet Replacements: \$4,416,814
- \$789,965 in department requests, including software, computer hardware, safety equipment, water well replacement parts, aeration basin centrifugal blowers, polycarts, and dumpsters

Significant Projects Underway FYE 21/22

- Transit/Parks/Emergency Vehicle Maintenance Facility (\$8.6 million)
- TMDL Compliance & Monitoring Plan Implementation, Year 5 (\$300,000)
- Lake Thunderbird TMDL Data Analysis and Plan Update for Years 1-5 (\$270,531)
- Fire Station 9 Finishing miscellaneous small items, Fire Administration Building Renovation 85% complete
- East Interstate Drive from Main Street to Robinson Street (\$915,412)
- 24th Avenue East Bond Project (\$14,938,870)
- Porter Avenue and Acres Street Intersection (\$3,675,000)
- Engineering Design Criteria Update and Green Stormwater Infrastructure Review, Phase 2 (\$265,000)
- Comprehensive Land Use Plan Update
- Comprehensive Transportation Plan Update

Projects Under Construction FYE 21/22

- Municipal Complex Renovation (\$9,971,465)
- Legacy Trail Extension along 24th Avenue NW and 36th Avenue NW (\$980,500)
- 36th Avenue NW (\$17,950,000) (Utility Relocation)
- I-35 and Robinson Street West Side (\$5,300,000- including ODOT match)
- Classen Boulevard Sidewalks (\$229,296) (Currently Under Design)
- Flood Avenue Sidewalks From Gray Street to Acres Street (\$250,000) (Currently Under Design)
- FYE 2021 Stormwater Pipe Repair Project (\$1,077,778)
- Matoon Property Project (Alameda at Findlay; +/- \$300,000 in transferred funds)



Project **Status Updates**

2016-2021 Street Maintenance Bond Program

Haddock Street (Urban Asphalt)



McCall Drive (Urban Reconstruction)



Franklin Road (Rural Road)



FYE 2016-2021 Street Maintenance Bond Program 5-year \$25 Million (March 1, 2016 Voter Approved)

• Street Maintenance [Year 1] FYE 2017

- Urban Asphalt Pavement [100% Complete]
- Urban Concrete Pavement [100% Complete]
- Rural Road Rehabilitation [100% Complete]
- Urban Road Reconstruction [100% Complete]

• Street Maintenance [Year 2] FYE 2018

- Urban Asphalt Pavement [100% Complete]
- Urban Concrete Pavement [100% Complete]
- Rural Road Rehabilitation [100% Complete]
- Urban Road Reconstruction [100% Complete]

Street Maintenance [Year 3] FYE 2019

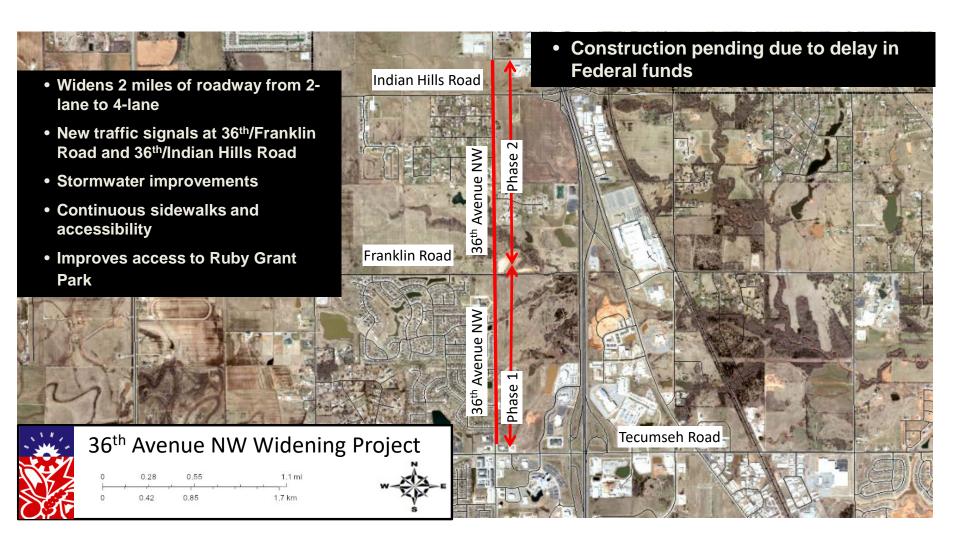
- Urban Asphalt Pavement [100% Complete]
- Urban Concrete Pavement [100% Complete]
- Rural Road Rehabilitation [100% Complete]
- Urban Road Reconstruction [100% Complete]

• Street Maintenance [Year 4] FYE 2020

- Urban Asphalt Pavement [100% Complete]
- Urban Concrete Pavement [Under Construction]
- Rural Road Rehabilitation [100% Complete]
- Urban Road Reconstruction [100% Complete]

Street Maintenance [Year 5] FYE 2021

- Urban Asphalt Pavement [100% Complete]
- Urban Concrete Pavement [100% Complete]
- Rural Road Rehabilitation [100% Complete]
- Urban Road Reconstruction [Under Construction]
- * *2021 2026 Street Maintenance Bond Program ELECTION - April 6, 2021 - APPROVED



I-35 and Robinson Street West Side



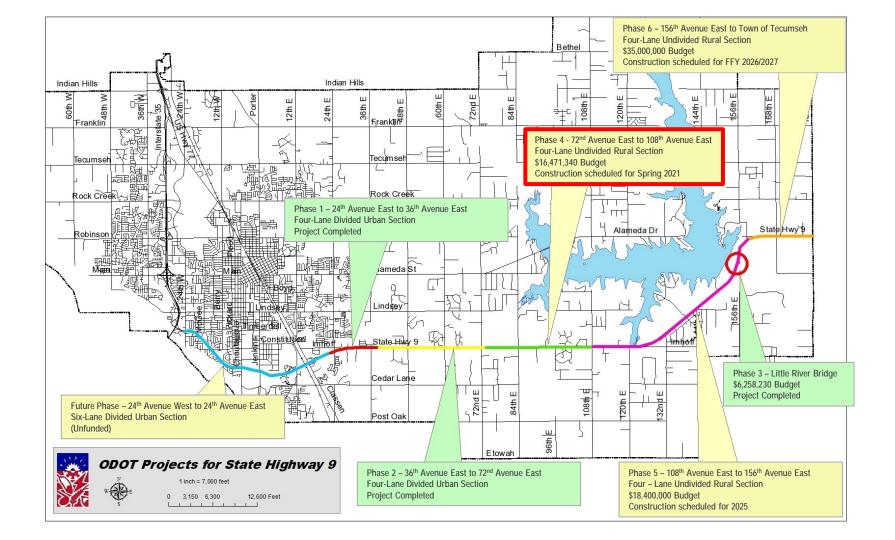


I-35 and Robinson Street West Side









Porter Avenue and Acres Street Intersection



- Funded by 2019 G.O. Bonds
- Add Turn Lanes
- Pedestrian/Sidewalk Improvements
- Streetscape Improvements
- Safety and Sight Distance Improvements
- New Signals at Intersection
- Construction began November 2020
- Complete Construction August 2021

Porter Avenue and Acres Street Intersection





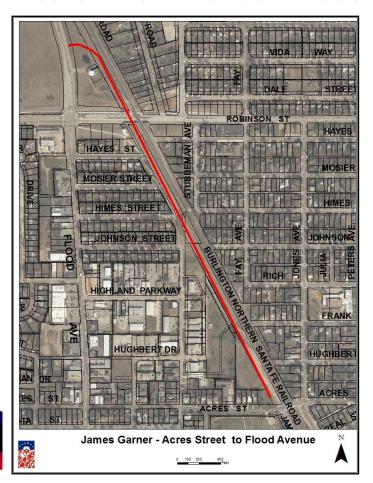


Porter Avenue Streetscape



- Funded by 2019 GO Bonds & Federal Funds
- Decorative Lighting, Pedestrian and ADA Improvements
- Decorative Concrete Sidewalks
- New Bus Stop
- Placemaking Gateways and Landscaping
- Begin Construction November 2021
- Complete Construction November 2022

James Garner Avenue: Phase 2 – Acres Street to Flood Avenue



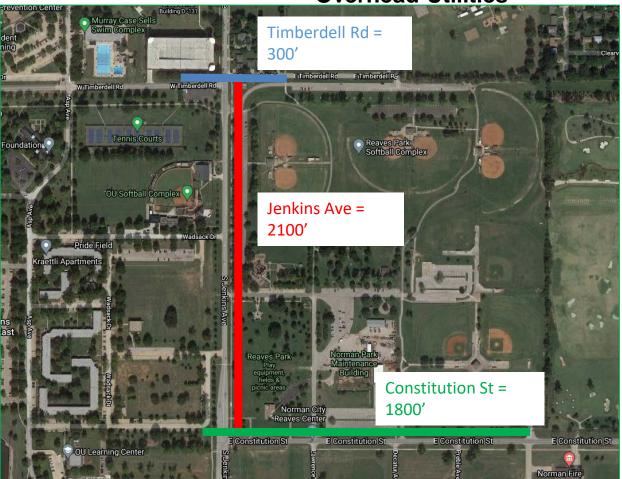
- Funding: Norman Forward & Federal Funds
- Decorative Lighting
- New Bridge over Robinson Street
- Extension of Legacy Trail
- Landscaped Median / Modern Roundabout
- Limited Access Route to Downtown
- Begin Construction November 2021
- Complete Construction November 2022

Jenkins Avenue-Imhoff Road to Lindsey Street (including Constitution east to Classen Boulevard)



- Funded by 2019 GO Bond & Federal Funds
- Widen Jenkins to 4-lane with median
 - Realign Imhoff/Constitution Intersection with a proposed Roundabout at Imhoff/Constitution
- **Pedestrian/Sidewalk Improvements**
- **Drainage Improvements**
- **Timberdell Road Intersection Realignment and Traffic Signal**
- **Bid Opening October 2022**

Jenkins Avenue- Imhoff to Lindsey
Overhead Utilities



- Overhead utilities include
 - OG&E
 - Cox Communications
 - AT&T
 - Wi-fi
- Underground relocation may impact existing trees on Reeves Park site
- Corridor has City, OU and franchise utilities to be relocated
- Costs are calculated for the relocations after engineering plans are completed by each utility. The cost to relocate these utilities underground on Lindsey Street was approximately \$2,000,000

2012 Transportation/Stormwater Bond Program

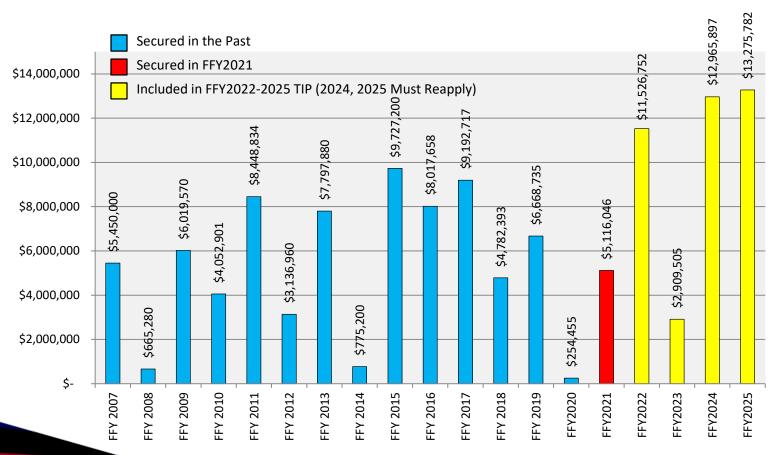
Wo	ork Year	<u>Project</u>	Bond Budget	Actual Cost	City Share
_	2014/2015	Cedar Lane Road: 12 th Ave. – ½ Mile East of 24 th Ave. SE • Completed July 2015	\$9,846,790	\$10,048,310*	\$3,516,000 (35%)
-	2016/2017	Lindsey Street: 24 th Avenue SW to Berry Road • Completed July 2018	\$32,945,120	\$42,135,770	\$27,428,320 (65%**)
-	2017	Franklin Road Bridge: ½ Mile West of 12 th Avenue NW Completed August 2017	\$4,520,830	\$4,219,680	\$1,219,680 (29%)
_	2018	12th Avenue SE: SH-9 to Cedar Lane Road	\$3,181,020	\$3,393,780	\$1,158,060 (34%)
		Completed November 2018	\$4,138,410	\$7,038,000*	\$2,125,160 (30%)
_	2018	Main Street Bridge: ½ Mile West of 36 th Avenue SW • Construction Began August 13, 2018		\$14,938,870	\$7,518,000 (50%)
_	2019/2021	 24th Avenue East: Lindsey Street – Robinson Street Began Construction Fall 2019 Estimated Construction Completion March 2021 	\$4,942,510	TBD	TBD
_	2021	Alameda S.: 1/2 Mile East of 24 th Ave. SE – 48 th Ave. SE Begin Construction Summer 2021	\$16,920,510	TBD	TBD
	2023/2025	36th Avenue NW: Tecumseh Road – Indian Hills Road	Total \$89,502,700	00 \$81,774,410	\$42,965,220 (52%)
		*City Share Remained the Same			

** Original City Share (65%)

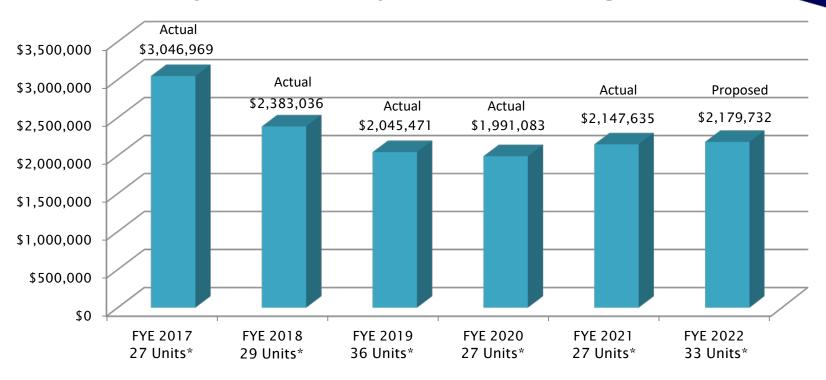
2019 Transportation Bond Projects

FY2020/2021	Original Budget	Actual Cost	City Share
2020 Porter Avenue and Acres Intersection Improvements	\$3,675,000	\$3,329,280	\$3,329,280
2022 Porter Avenue Streetscape	\$2,422,420	\$5,280,074	\$2,424,464
2023 Jenkins Avenue – Imhoff Road to Lindsey Street	\$9,416,550	TBD	TBD
2022 Constitution Street – Jenkins Avenue to Classen Boulevard	\$2,581,862	TBD	TBD
2022 James Garner – Acres Street to Duffy Street	\$4,853,440	TBD	TBD
2022 Gray Street – University Acres Street to Duffy Street	\$4,721,104	TBD	TBD

Norman's STP/STBG Federal Transportation Funds History



City Vehicle Replacement Program



^{*}Units are not directly comparable as some vehicles/pieces of equipment are more expensive than others

Capital Projects Fund Proposed Recurring Sidewalk Projects in FYE 22

•	Sidewalk program for Schools and Arterials – Stubbeman Avenue - Robinson Street to Rock Creek Road		\$ 80,000
•	Sidewalk Accessibility Project		\$ 30,000
•	- Cherry Creek Drive Citywide Sidewalk Project Citywide 50/50 repair		\$ 50,000
•	- Citywide 50/50 repair Downtown Area Sidewalk Project Webster Avenue - Cree Street to Boye Street		\$ 50,000
•	 Webster Avenue – Grey Street to Daws Street Sidewalks and Trails 		\$120,000
•	 Hal Muldrow Drive – Melrose Drive to Main Street Horizontal Saw Cut Program 		\$ 40,000
	 Morren Drive - 12th Avenue NE to Cindy Drive 12th Avenue NE Alameda Street to Robinson Street 		
•	ADA Transition – 24 th Avenue NW – Main Street to Robinson Street		\$182,000
		TOTAL	\$552,000

Capital Improvement Projects Fund Proposed Recurring Projects in FYE 2022

•	Capital Outlay	\$3	3,769,409
•	Street Maintenance	\$2	2,305,377
•	Maintenance of Existing Facilities	\$	338,586
•	Stormwater Drainage Maintenance	\$2	2,628,600
•	Personnel	\$1	.,413,850
•	ODOT Audit Adjustments	\$	100,000
•	ADA Sidewalk Compliance & Repair	\$	300,000
•	Bridge Maintenance	\$	500,000
•	Driveway Repairs	\$	10,000
•	Street Striping	\$	100,000
•	Traffic Calming	\$	50,000
•	Community/Neighborhood Improvements	\$	100,000
•	Building Maint. Mech./Electrical	\$	75,000
•	Campus Corner sidewalks/street lights (estimate)	\$	200,000
	TOTAL	\$1	1,890,822

Public Safety Sales Tax Fund Projects Underway Fiscal Year 2020-2021

- Emergency Radio Communications —
 Final Acceptance and cleanup
 - Final Cost Est. \$12,055,986; \$1,148,568
 remaining in budget
 - Completion pending punch list
- Fire Apparatus Replacement (\$800,000) year 6

- Emergency Communications Center –
 Design complete
 - Budget :\$6,451,500
 - Full Cost to "Build it Right" \$16 million
 - Shortfall: \$9.55 million
 - Project reductions to meet current budget
 - 7,000 square foot reduction
 - Only IT room hardened against weather
 - Very limited traffic management space
 - Significant reduction of EOC/IC space and capabilities
 - Removal of 5 dispatch stations

Public Safety Sales Tax Fund Fire Apparatus Replacement Schedule

		<u>Budget</u>	<u>Actual</u>
•	FYE 2016 - Elevated Platform	\$1,106,700	\$1,105,943
•	FYE 2017 - Fire Engine	\$540,000	\$523,853
•	FYE 2018 - Fire Engine	\$625,000	\$622,079
•	FYE 2019 - Pumper/Tanker	\$725,000	\$724,974
•	FYE 2020 - Pumper/Tanker	\$750,000	\$735,474
•	FYE 2021 – Air and Light Unit, Pub Ed	\$800,000	TBD
•	FYE 2022 – Fire Engine	\$760,000	TBD
•	FYE 2023 – Fire Engine	\$785,000	TBD
•	FYF 2024 – Ladder	\$1,800,000	TBD

NORMAN FORWARD Sales Tax Fund Future Projects

- New neighborhood parks (\$1,300,000)
- Lease Payments for Griffin
 Park (\$80,000/year; \$2,400,000 total)
- Canadian River Park (\$2,000,000)

- New Trail Development throughout town (\$6,000,000)
 - Saxon Park development (\$2,000,000)

NORMAN FORWARD Sales Tax Fund Current Projects Underway

Young Family Athletic Center



Senior Wellness Center



QUESTIONS COMMENTS PROJECT REQUESTS

Anthony.Francisco@NormanOK.gov Kimberly.Coffman@NormanOK.gov Jacob.Huckabaa@NormanOK.gov

More Info at: www.NormanOK.gov

