FYE 2021 Mid-Year Budget Review **FYE 2021 Capital Improvement Program Budget Status Preparation of FYE 2022 C.I.P.** Preparation of FYE 2023 – 2026 **Capital Improvements Plan** 



### **Mid-Year Budget Review**

Deposit/Withdrawal from the Net Revenue Stabilization ("Rainy Day") Fund City Code, Section 8-104.d

- General Fund
- Rainy Day Fund
- Public Safety Sales Tax Fund
- Room Tax Fund
- Capital Projects Fund

# **Outside Agency Requests**

Agency	F	YE 2020	I	YE 2020	F	YE 2021	F	YE 2021	FYE 2022
		Budget	Act	ual-to-date	I	Request	Act	ual-to-date	Request
Social/Voluntary Services	\$	175,000	\$	173,375	\$	175,000	\$	76,516	\$ 250,000
Veteran's Day Parade	\$	450	\$	424	\$	450	\$	531	\$ 450
Center for Children & Families Inc.	\$	120,000	\$	120,000	\$	120,000	\$	120,000	\$ 120,000
Firehouse Art Center	\$	60,000	\$	60,000	\$	60,000	\$	60,000	\$ 60,000
Historical Museum	\$	33,000	\$	30,870	\$	35,000	\$	30,870	\$ 35,000
Sooner Theatre	\$	65,274	\$	65,274	\$	65,274	\$	65,274	\$ 65,274
Aging Services Inc Kiwanis Kruiser	\$	14,500	\$	2,803	\$	14,500	\$	538	\$ 14,500
Performing Arts Studio (Depot)- Hostess & custodial svcs.	\$	3,500	\$	3,500	\$	5,000	\$	-	\$ 5,600
Norman Economic Development Council, Inc.	<u>\$</u>	125,000	\$	125,000	<u>\$</u>	125,000	\$	93,750	<u>\$ 125,000</u>
	\$	1,232,224	\$	1,716,746	\$	600,224	\$	1,582,980	\$ 675 <i>,</i> 824



# Capital Budget Calendar for Preparation of the FYE 2022 C.I.P.

• November 17, 2020

- Update on funded projects & discussion of Council priorities

- February 16, 2021
  - Mid-year Budget Review
  - Discussion on proposed new projects
- May 4, 2021
  - Review of final proposed plan for FYE 2022



# **Capital Projects Sources**

- Purpose of CIP is to support services of municipal government.
- Projects are identified in Long Range Master Plans that are reviewed by citizens and adopted by City Council (Land Use, Transportation, Parks, Water, Wastewater, Greenways, Stormwater, etc.).
- Priorities are set (short range, long range). The short range needs go into a one-year adopted capital budget; The long range needs go into a 5-year Capital Plan with proposed schedules of implementation and available funding sources.
- The CIP Plans & Budgets are adopted annually. Only the one-year budget appropriates funds.
- Emergencies and high priority unanticipated project needs can be added.
- Sources of funding include enterprise revenues, voter-approved general obligation bond proceeds, (0.7%) Capital Sales Tax, (0.5%) Norman Forward Sales Tax and Public Safety Sales Tax, UNP TIF revenues, intergovernmental grants, Room Tax, private funds, and others.

# What is a Capital Project?

- A project which generally costs more than \$100,000
- Is relatively fixed or permanent in nature
- Asset with an expected life of more than five years
- Usually consists of the construction of a new, expanded or improved tangible asset
- Often takes more than one fiscal year to complete
- Contracted services for design, land acquisition and utility relocations may be required in advance of construction

# What is a Capital Outlay?

- Expenses for maintaining or purchasing new or replacing tangible assets which have an expected life of 1 to 5 years.
- One time occurrence and expenses usually occur within a single fiscal year.
- Examples include vehicles, furniture, computers and equipment.
- Capital outlay paid by the Capital Fund are expended from the General Fund and Westwood Fund with capital sales tax funds transferred to cover the cost.

# All Funds Included in C.I.P. Budget

#### SPECIAL PURPOSE CAPITAL FUNDS

- Public Safety Sales Tax Fund
- CDBG Fund
- Special Grants Fund
- Room Tax Fund
- Public Transportation and Parking Fund
- Capital Fund (Pay-As-You-Go, or "PAYGO")
- Capital Fund (General Obligation Bonds)
- Norman Forward Sales Tax Fund
- Park Land & Development Fund
- University North Park Tax Increment Finance District Fund
- Arterial Road Recoupment Fund

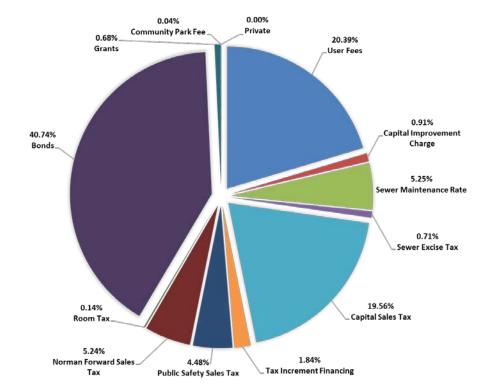
# Funds Included in C.I.P. Budget (Cont.)

**ENTERPRISE FUNDS** 

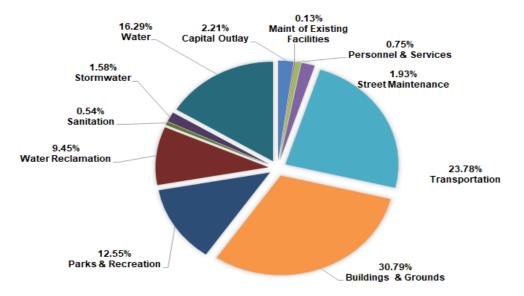
- Water Fund
- Water Reclamation Fund
- Sanitation Fund
- Sewer Maintenance Fund
- New Development Excise Tax Fund



### Fiscal Year 2020-2021 Sources of <u>Revenue</u> All Funds \$243,529,492 as of 1/31/21



#### Fiscal Year 2020-2021 <u>Expenses</u> by Purpose All Funds \$243,529,492- 451 capital improvement projects

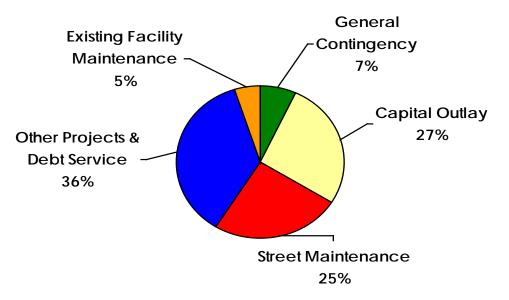




### What is the Capital Improvements Fund?

- The Capital Improvements Fund was established in 1976 to account for capital projects funded by capital sales tax receipts, general obligation bond issues or specific matching funds (i.e., private & reimbursements).
- Seventy percent (70%) of one percent (0.7%) of sales tax was set aside for capital improvements by voter referendum in September, 1976
- These projects support services that do not have dedicated special revenues, such as enterprise funds.
- Those projects relating to enterprise funds, funded with fees and charges, or special revenue sources are accounted for in their respective enterprise funds.

### Capital Sales Tax <u>Guidelines</u> to Allocate New Revenue





### Status of Capital Fund As of 1/31/21



- Capital Fund PayGo
  - a. FYE21 estimated available for new projects is -\$650,170.
  - b. FYE22 projected available for new projects is -\$471,695.
  - c. FYE23 projected available for new projects is \$1,470,465.
- Capital Fund Bonds
  - a. Bond reserves are unbalanced some positive and some negative, evaluating how to balance those currently unbalanced.



### Significant Projects Underway FYE 21

- Transit/Parks/Emergency Vehicle Maintenance Facility (\$8.6 million)
- TMDL Compliance & Monitoring Plan Implementation, Year 5 (\$300,000)
- Lake Thunderbird TMDL Data Analysis and Plan Update for Years 1-5 (\$207,160)
- Engineering Design Criteria Update and Green Stormwater Infrastructure Review, Phase 1 (\$125,000)
- Fire Station 9 Finishing miscellaneous small items, Fire Administration Building Renovation 85% complete
- East Interstate Drive from Main Street to Robinson Street (\$915,412)
- 24<sup>th</sup> Avenue East Bond Project (\$14,938,870)
- Porter Avenue and Acres Street Intersection (\$3,675,000)
- Engineering Design Criteria Update and Green Stormwater Infrastructure Review, Phase 2 (\$229,000)
- Comprehensive Land Use & Transportation Plan Update

## **Projects Under Construction FYE 21**

- Municipal Complex Renovation (\$9,971,465)
- Legacy Trail Extension along 24th Avenue NW and 36th Avenue NW (\$980,500)
- 36th Avenue NW (\$17,950,000) (Utility Relocation)
- I-35 and Robinson Street West Side (\$5,300,000- including ODOT match)

- Classen Boulevard Sidewalks (\$229,296) (Currently Under Design)
- Flood Avenue Sidewalks From Gray Street to Acres Street (\$250,000) (Currently Under Design)





# Project **Status** Updates



### 2016-2021 Street Maintenance Bond Program

Haddock Street (Urban Asphalt)



McCall Drive (Urban Reconstruction)



Franklin Road (Rural Road)





#### FYE 2016-2021 Street Maintenance Bond Program 5-year \$25 Million (March 1, 2016 Voter Approved)

#### • Street Maintenance [Year 1] FYE 2017

- Urban Asphalt Pavement [100% Complete]
- Urban Concrete Pavement [100% Complete]
- Rural Road Rehabilitation [100% Complete]
- Urban Road Reconstruction [100% Complete]

#### • Street Maintenance [Year 2] FYE 2018

- Urban Asphalt Pavement [100% Complete]
- Urban Concrete Pavement [100% Complete]
- Rural Road Rehabilitation [100% Complete]
- Urban Road Reconstruction [100% Complete]
- Street Maintenance [Year 3] FYE 2019
  - Urban Asphalt Pavement [100% Complete]
  - Urban Concrete Pavement [100% Complete]
  - Rural Road Rehabilitation [100% Complete]
  - Urban Road Reconstruction [100% Complete]

- Street Maintenance [Year 4] FYE 2020
  - Urban Asphalt Pavement [100% Complete]
  - Urban Concrete Pavement [Under Construction]
  - Rural Road Rehabilitation [100% Complete]
  - Urban Road Reconstruction [100% Complete]
- Street Maintenance [Year 1] FYE 2021
  - Urban Asphalt Pavement [Under Construction]
  - Urban Concrete Pavement [Under Construction]
  - Rural Road Rehabilitation [Under Construction]
  - Urban Road Reconstruction [Under Construction]
- \* 2021 2026 Street Maintenance Bond Program ELECTION - April 6, 2021

• Widens 2 miles of roadway from 2-lane to 4-lane

SIRE

24<sup>th</sup> Avenue East Widening Project

0.8 mi

1.3 km

1:17,329

0.4

0.65

0.2

0.33

Robinson Street 🌃

Alameda Street

- Continuous sidewalks and accessibility
- Stormwater improvements

- Fall 2019 Construction Start
- March 2021 Construction Completion



### 36<sup>th</sup> Avenue NW – Tecumseh Road to Indian Hills Road

- Widens 2 miles of roadway from 2-lane to 4-lane
- New traffic signals at 36<sup>th</sup>/Franklin Road and 36<sup>th</sup>/Indian Hills Road
- Stormwater improvements
- Continuous sidewalks and accessibility
- Improves access to Ruby Grant Park
- Construction pending due to delay in Federal funds



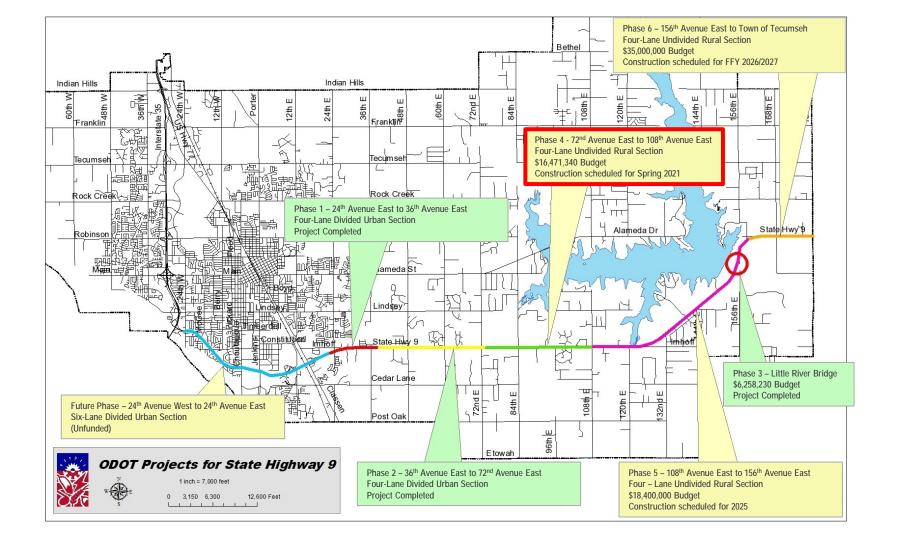


### I-35 and Robinson Street West Side



- Bid Opening November 19, 2020
- Start Construction March 2021





#### **Porter Avenue and Acres Street Intersection**



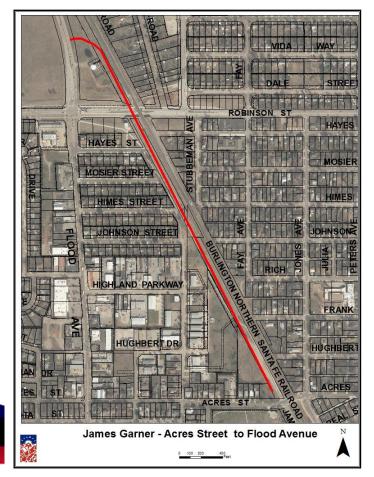
- Funded by 2019 G.O. Bonds
- Add Turn Lanes
- Pedestrian/Sidewalk Improvements
- Streetscape Improvements
- Safety and Sight Distance Improvements
- New Signals at Intersection
- Begin Construction November 2020
- Complete Construction August 2021

#### **Porter Avenue Streetscape**



- Funded by 2019 GO Bonds & Federal Funds
- Decorative Lighting, Pedestrian and ADA Improvements
- Decorative Concrete Sidewalks
- New Bus Stop
- Placemaking Gateways and Landscaping
- Begin Construction November 2021
- Complete Construction November 2022

#### James Garner Avenue: Phase 2 – Acres Street to Flood Avenue



- Funding: Norman Forward & Federal Funds
- Decorative Lighting
- New Bridge over Robinson Street
- Extension of Legacy Trail
- Landscaped Median / Modern Roundabout
- Limited Access Express Route to
   Downtown
- Begin Construction November 2021
- Complete Construction November 2022

#### Jenkins Avenue- Imhoff Road to Lindsey Street (including Constitution east to Classen Boulevard)

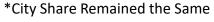


- Pedestrian/Sidewalk Improvements
- Drainage Improvements
- Timberdell Road Intersection Realignment and Traffic Signal
- Bid Opening October 2022

### 2012 Transportation/Stormwater Bond Program

Wo	ork Year	Project	Bond Budget	Actual Cost	City Share
-	2014/2015	<ul> <li>Cedar Lane Road: 12<sup>th</sup> Ave. – ½ Mile East of 24<sup>th</sup> Ave. SE</li> <li>Completed July 2015</li> </ul>	\$9,846,790	\$10,048,310*	\$3,516,000 (35%)
-	2016/2017	<ul> <li>Lindsey Street: 24<sup>th</sup> Avenue SW to Berry Road</li> <li>Completed July 2018</li> </ul>	\$32,945,120	\$42,135,770	\$27,428,320 (65%**)
-	2017	<ul> <li>Franklin Road Bridge: ½ Mile West of 12<sup>th</sup> Avenue NW</li> <li>Completed August 2017</li> </ul>	\$4,520,830	\$4,219,680	\$1,219,680 (29%)
-	2018	<ul> <li>12<sup>th</sup> Avenue SE: SH-9 to Cedar Lane Road</li> <li>Completed November 2018</li> </ul>	\$3,181,020	\$3,393,780	\$1,158,060 (34%)
-	2018	<ul> <li>Main Street Bridge: ½ Mile West of 36<sup>th</sup> Avenue SW</li> <li>Construction Began August 13, 2018</li> </ul>	\$4,138,410	\$7,038,000*	\$2,125,160 (30%)
-	2019/2021	<ul> <li>24<sup>th</sup> Avenue East: Lindsey Street – Robinson Street</li> <li>Began Construction Fall 2019</li> <li>Estimated Construction Completion March 2021</li> </ul>	\$13,007,510	\$14,938,870	\$7,518,000 (50%)
-	2021	<ul> <li>Alameda S.: 1/2 Mile East of 24<sup>th</sup> Ave. SE – 48<sup>th</sup> Ave. SE</li> <li>Begin Construction Summer 2021</li> </ul>	\$4,942,510	TBD	TBD
-	2023/2025	36 <sup>th</sup> Avenue NW: Tecumseh Road – Indian Hills Road	<u>\$16,920,510</u>	TBD	TBD
1					

Total \$89,502,700 \$81,774,410 \$42,965,220 (52%)



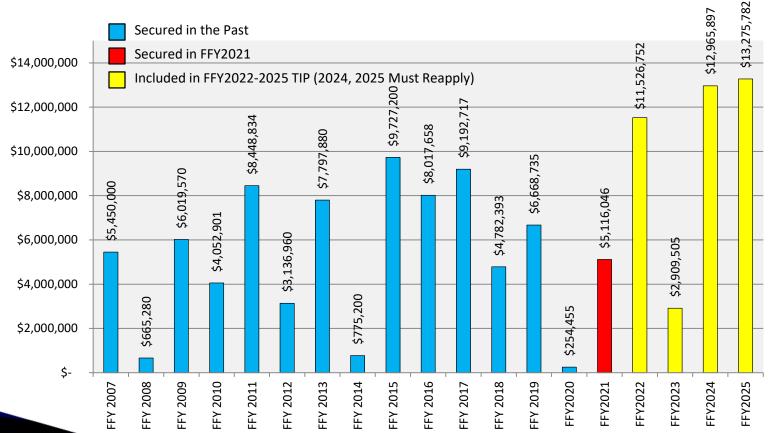
\*\* Original City Share (65%)

### **2019 Transportation Bond Projects**

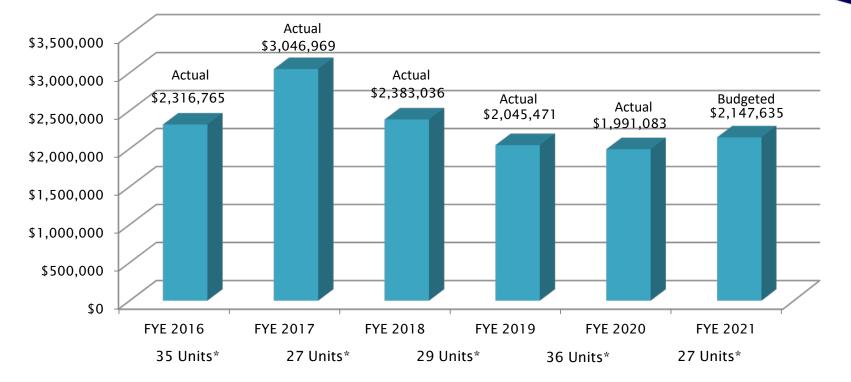
<u>FY2020/2021</u> <u>Project</u>	Original Budget	Actual Cost	<u>City Share</u>
2020 Porter Avenue and Acres Intersection Improvements	\$3,675,000	\$3,329,280	\$3,329,280
2021 Porter Avenue Streetscape	\$2,422,420	\$5,280,074	\$2,424,464
2022 Jenkins Avenue – Imhoff Road to Lindsey Street	\$9,416,550	TBD	TBD
2022 Constitution Street – Jenkins Avenue to Classen Boulevard	\$2,581,862	TBD	TBD
2022 James Garner – Acres Street to Duffy Street	\$4,853,440	TBD	TBD
2022 Gray Street – University Acres Street to Duffy Street	\$4,721,104	TBD	TBD



#### Norman's STP/STBG Federal Transportation Funds History



### **City Vehicle Replacement Program**



\*Units are not directly comparable as some vehicles/pieces of equipment are more expensive than others

#### Capital Projects Fund Proposed Recurring Sidewalk Projects in FYE 22

•	Sidewalk program for Schools and Arterials		\$ 80,000
•	Sidewalk Accessibility Project		\$ 30,000
•	Citywide Sidewalk Project — Citywide 50/50 repair		\$ 50,000
•	Downtown Area Sidewalk Project		\$ 50,000
•	Sidewalks and Trails		\$120,000
•	Horizontal Saw Cut Program		<u>\$ 40,000</u>
		TOTAL	\$370,000



#### Capital Improvement Projects Fund Proposed Recurring Projects in FYE 2022

•	Capital Outlay		\$3,769,409
•	Street Maintenance		\$2,305,377
•	Maintenance of Existing Facilities		\$ 316,086
•	Stormwater Drainage Maintenance		\$2,628,600
•	Personnel		\$1,384,316
•	ODOT Audit Adjustments		\$ 100,000
•	ADA Sidewalk Compliance & Repair		\$ 300,000
•	Bridge Maintenance		\$ 500,000
•	Driveway Repairs		\$ 10,000
•	Street Striping		\$ 100,000
•	Traffic Calming		\$ 50,000
•	Community/Neighborhood Improvements		\$ 100,000
•	Building Maint. Mech./Electrical		<u>\$    50,000</u>
		TOTAL	\$11,613,788

### Capital Improvements Fund Budgeted Significant Projects in FYE 21

- 36<sup>th</sup> Ave. NW: Tecumseh to Indian Hills Road Widening Utility Relocation (\$2,000,000)
- Porter Avenue Streetscape (\$5,280,074)
- James Garner Phase II (\$7,796,000)



### Ice Storm Debris Removal







- Ice storm damage on October 26-29, 2020
- Quantity of debris **485,850 cubic yards**
- Estimated total cost = **\$6,055,000** (City Share = \$900,000 -\$950,000)
  - Debris Removal \$4,200,000
  - Debris Monitoring \$950,000
  - Disposal Cost \$903,819
- Debris removal (pick up) began November 9, 2020, and ended on January 29, 2021
- Debris processing and disposal planned to be complete by Feb. 28

### Public Safety Sales Tax Fund Projects Underway Fiscal Year 2020-2021

- Emergency Radio Communications Final Acceptance and cleanup
  - Final Cost Est. \$12,055,986; \$1,148,568 remaining in budget
  - Completion pending punch list
- Emergency Communications Center Design complete
  - Budget :\$6,451,500
  - Full Cost to "Build it Right": \$16 million
  - Delta: \$9.55 million
  - Project reductions to meet current budget
- Fire Apparatus Replacement (\$800,000) year 6



### Public Safety Sales Tax Fund Fire Apparatus Replacement Schedule

		<u>Budget</u>	<u>Actual</u>
٠	FYE 2016 - Elevated Platform	\$1,106,700	\$1,105,943
•	FYE 2017 - Fire Engine	\$540,000	\$523 <i>,</i> 853
•	FYE 2018 - Fire Engine	\$625,000	\$622,079
•	FYE 2019 - Pumper/Tanker	\$725,000	\$724,974
٠	FYE 2020 - Pumper/Tanker	\$750,000	\$735,474
٠	FYE 2021 – Air and Light Unit, Pub Ed	\$800,000	TBD
•	FYE 2022 – Fire Engine	\$760,000	TBD
•	FYE 2023 – Fire Engine	\$785,000	TBD
•	FYE 2024 – Ladder	\$1,800,000	TBD





### NORMAN FORWARD Fund Completed in FYE 2021

- Central Branch Library
- Rotary Park Renovation
- Blake Baldwin Skate Park (at Andrews Park)
- Ruby Grant Community Park (Phase I)



#### **Central Library**

#### **Blake Baldwin Skate Park**





### NORMAN FORWARD Sales Tax Fund Projects Underway in FYE 2021

- Griffin Park remodel
- Indoor Aquatic Facility and Multi-Sport Complex
  - Est. Total Cost \$29.2 MM
    - \$22.5 MM NORMAN FORWARD Sales Tax 🖕
    - \$4 MM from Young Family
    - \$2.7 MM UNP TIF Fund
  - Construction Nov. 2021-Jun. 2023
  - Will have "Sports and Human Performance Center" constructed by Norman Regional Health System

- Reaves Park Baseball/Softball Complex
- New neighborhood park development (Southlake Park)
- James Garner Avenue Flood to Acres
- Senior Wellness Center (SE Corner NRH Porter Campus)
  - \$12,400,000 total project cost
  - Construction Oct. 2021-Feb. 2023

#### **Senior Wellness Center**

#### **Multi-Sport and Aquatic Center**





### NORMAN FORWARD Sales Tax Fund Future Projects

- New neighborhood parks (\$2,000,000)
- Lease Payments for Griffin Park (\$80,000/year; \$2,400,000 total)
- Canadian River Park (2,000,000)

- New Trail Development throughout town (\$6,000,000)
  - Saxon Park development (\$2,000,000)

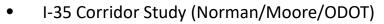


Room Tax Fund – Parks Project Portion Upcoming Significant Projects in FYE 21

- Historic Museum parking (\$55,000)
- Remaining Debt on 2002 NMA Golf Course Bonds Retired on June 1, 2022
- New Project Requests Delayed Due to Revenue Shortfalls



# **Upcoming Challenges**



- Public Transportation
  - Regional Transportation Authority (RTA)
  - Bus Transfer Station
  - Replacement Buses
  - Recommendations from Transit Study
- New Traffic Signals on State Highways & City Arterials
- 718 North Porter A&E/Rehab
- EOC/ECC Funding
- Police Department Shooting Range Updates/ Maintenance

- Unfunded Remodel of Police Department Building after Municipal Court Vacates
- Police HDU Robot (FYE 23)
- Aging Animal Welfare Incinerators
- Fleet replacement
- Fire Station #10
- Bridge Replacements
- Stormwater Infrastructure Maintenance
- Fleet Fueling Facility
- City Vehicle Wash Facility
- Revenue/Expenditure Imbalance

# **Next Steps**

- April 20, 2021
  - Overview of Proposed FYE 2022
     Budget for General and Special
     Revenue Funds
- April 27, 2021
  - 1<sup>st</sup> Public Hearing on the FYE 2022
     Proposed Budget
- May 4, 2021

2026

 Review of Final Proposed Capital Budget for FYE 2022 and Capital Improvements Plan for FYE 2023-

- May 18, 2021
  - Overview of Proposed FYE 2022
     Budget for Enterprise Funds
- May 25, 2021
  - 2<sup>nd</sup> Public Hearing on the FYE 2022
     Proposed Budget
- June 8, 2021
  - FYE 2022 Proposed Budget is considered for adoption

# QUESTIONS COMMENTS PROJECT REQUESTS

Anthony.Francisco@NormanOK.gov Kimberly.Coffman@NormanOK.gov Jacob.Huckabaa@NormanOK.gov

More Info at: www.NormanOK.gov

